

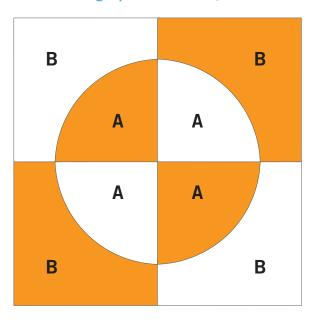
GO!® Drunkard's Path-3½" Finished

Effective September 2010

SKU55070

Item Number: 55070

Fabric Cutting Tips for a 2-color, 7" finished Drunkard's Path block:

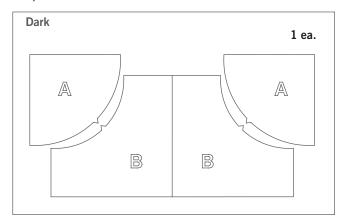


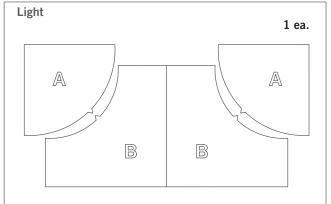
Place fabric over shapes then run through the cutter:

For best cutting results, position fabric on the lengthwise grain (straight of grain) as it goes under the roller. Cut four layers at a time with two layers of the first fabric color and two layers of a second fabric color to cut two, 2-color blocks in one pass through the cutter.

- Quarter Circle: Cut 3½" strips across the width of the fabric. Fanfold into 3½" widths. Place on selected blade and cut. Cut 11 quarter circles across the width of fabric. One yard of 40" wide fabric cuts 110 quarter circles.
- Arc Shape: Cut $4\frac{1}{2}$ " strips across the width of fabric. Fanfold into $4\frac{1}{2}$ " widths. Place on selected blade and cut. Cut 10 arc shapes across the width of fabric. One yard of 40" wide fabric cuts 64 arc shapes.

Shapes needed for 7" finished Drunkard's Path







GO!® Drunkard's Path-31/2" Finished

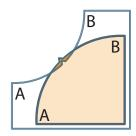
Effective September 2010

SKU55070

Item Number: 55070

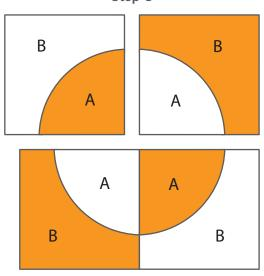
How to Sew the Drunkard's Path Quilt Block:

Step 1



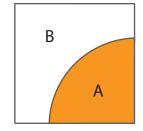
Lay Fabric #1 arc shape on top of Fabric #2 quarter circle shape, right sides together, matching notches. Pin together at notch. Aligning raw edges, match A corners and pin. Match B corners and pin. Matching raw edges; add pins, as needed to ensure a smooth seam.

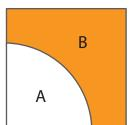
Step 3



Lay out four units as shown.
Pin and sew units into rows.
Sew rows together to make a complete block.

Step 2

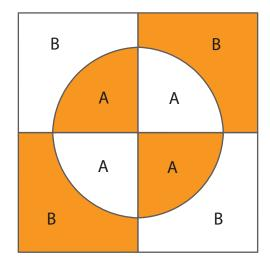




Using a consistent 1/4" seam allowance and stretch or ease both fabrics, as needed, sew piece A to piece B to make a Drunkard's Path quarter block/unit.

The unit should measure 4" x 4".

Step 4



Drunkard's Path block should measure $7\frac{1}{2}$ " x $7\frac{1}{2}$ ".



SKU55070 Effective September 2010

GO!® Drunkard's Path-3½" Finished

Item Number: 55070

Drunkard's Path Quilt Block Coloring Page

Print out and color as desired to test out different color and fabric combinations.

