# Product SKU Sheet

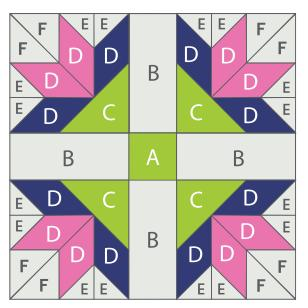
SKU55536 Effective January 2022

# GO!<sup>®</sup> Goose Tracks-9" Finished

Item Number: 55536

GO!

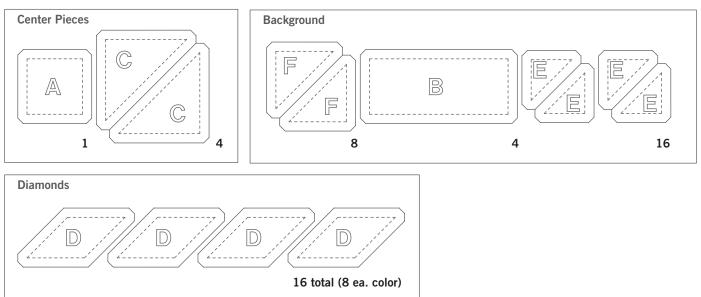
## Fabric Cutting Tips for a 4-color, 9" finished Goose Tracks block:



#### Shapes needed for 9" finished Goose Tracks

#### Place fabric over shapes then run through the cutter:

- Fabric Color 1 (center pieces/green):
  - Cut two 5¾" x 3½" rectangles. Place right side up over shapes A and C to cut. (There will be one extra A shape.)
- Fabric Color 2 (background):
- Cut four 11½" x 3" rectangles. Place right side up over shapes B, E and F to cut.
- Fabric Color 3 (diamonds/dark blue):
  - Cut two 11" x  $2^1\!\!/\!\! s^{\scriptscriptstyle \rm T}$  rectangles. Place right side up over shapes D to cut.
- Fabric Color 4 (diamonds/pink):
  - Cut two 11" x  $2^1\!\!/\!\!/s$ " rectangles. Place right side up over shapes D to cut.

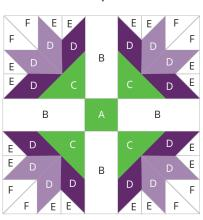


# For more information, call 888.258.7913





Sew 2 B pieces to A piece together as shown.



Sew units into rows with remaining B pieces as shown. Finished block should measure 91/2" x 91/2".

**accuquilt** 


# For more information, call 888.258.7913

# GO!<sup>®</sup> Goose Tracks-9" Finished

Item Number: 55536

### Goose Tracks Quilt Block Coloring Page

Print out and color as desired to test out different color and fabric combinations.



**accuquilt** 

For more information, call 888.258.7913